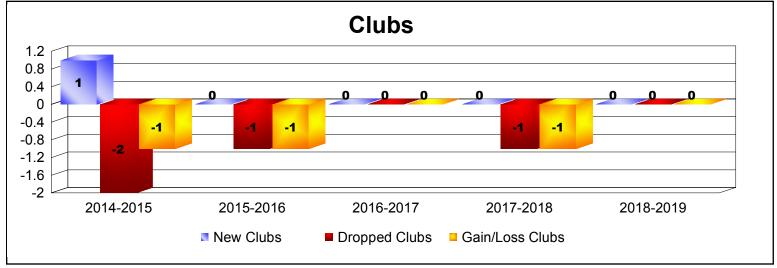
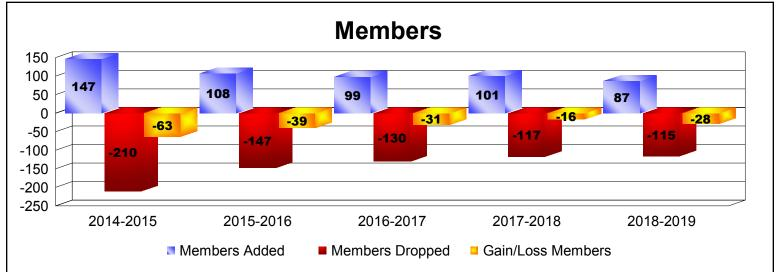
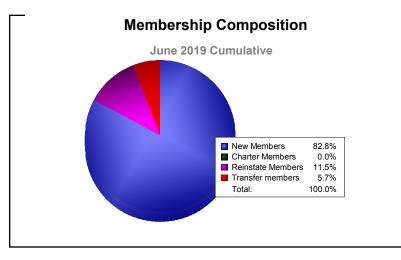
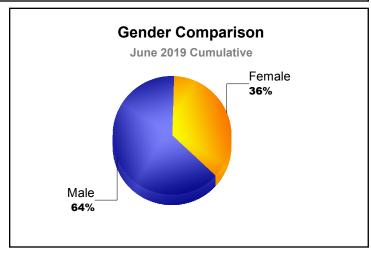
District 6 W As of June 2019 Cumulative

Year	New Clubs	Dropped Clubs	Gain/ Loss Clubs	New Members	Charter Members	Reinstate Members	Transfer Members	Total Member Added	Total Members Dropped	Gain/ Loss Members
2014-2015	1	-2	-1	79	24	7	37	147	-210	-63
2015-2016	0	-1	-1	85	0	5	18	108	-147	-39
2016-2017	0	0	0	92	0	6	1	99	-130	-31
2017-2018	0	-1	-1	87	0	6	8	101	-117	-16
2018-2019	0	0	0	72	0	10	5	87	-115	-28
Average	0	-1	-1	83	5	7	14	108	-144	-35









MBR0065 Page 1 of 1 10/3/2019 3:11:08PM